Fiberty Pumps[®]

Quick-Disconnect

One-Piece Cast

Motor Housing

Power Cord

POWDER

COATED TOUGH

80-Series

Cast Iron Submersible Effluent/Sump Pumps

1/2 hp1-1/2" Discharge 3/4" Solids Handling

Features:

 Liberty's unique, one-piece "Uni-Body" casting

• Quick-disconnect 10' standard power cord allows replacement of cord in seconds without breaking seals to motor (other lengths available)

> Permanently lubricated upper and lower bearings

 Oil-filled, hermetically sealed motors with thermal overload protection

Stainless steel, removable bottom screen

Stainless steel rotor shaft

Stainless steel fasteners

115 V. Models:

280 Manual

281 Wide-Angle Float with Quick Disconnect 283 Wide-Angle Float, Series Plug 287 VMF, vertical magnetic float for heavy-duty sump pump applications

208-230 V. Models:

280HV Manual 281HV Wide-Angle Float with Quick Disconnect 283HV Wide-Angle Float, Series Plug 287HV Vertical Magnetic Float (VMF) Switch

MODEL 283

SHOLE

<u>Energy</u>

aving Mode

by up to **40%**

Available with **Vertical Float**

(Year Warranty)

Wide-Angle Floats are mercury-free, Innovate. رله mechanically activated. \bigcup $\left(\right)$ ولال

280-SERIES 1/2 hp Submersible Effluent/Sump Pumps

The Liberty 280-Series provides a cost effective "midrange" pump for on-site waste water systems, liquid waste transfer and commercial heavy-duty sump pump applications that require higher head or more flow. Designed around Liberty's unique "Uni-Body" casting, the 280-Series will provide years of reliable performance.

All Models Feature:

- Vortex style impeller permitting passage of solids up to ³/₄"
- 416 stainless steel rotor shaft
- · Permanently lubricated upper and lower ball bearing
- Epoxy powder coat finish
- All fasteners corrosion-resistant stainless steel
- 1¹/₂" Discharge
- Stainless steel bottom screen easily removable
- Maximum fluid temperature: 140° F.

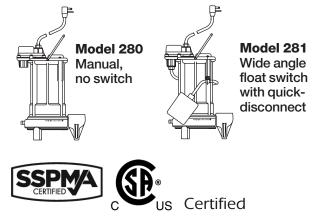
280-Series Cord Lengths

10'	25'(-2)	35'(-3)	50'(-5)
Standard	Optional	Optional	Optional
Standard	Optional	Optional	Optional
Standard	Optional	Optional	N/A
Standard	Optional	N/A	N/A
	Standard Standard Standard	StandardOptionalStandardOptionalStandardOptional	StandardOptionalOptionalStandardOptionalOptionalStandardOptionalOptional

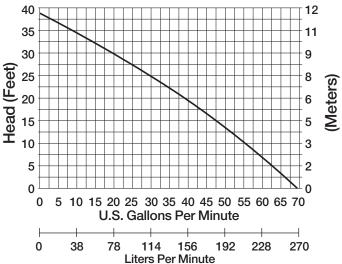
10' cord length standard on all models. For optional lengths, add "-2, -3 or -5" suffix to model number. Example: for model 280 with 35' cord, order 280-3

Motor Specifications

½ hp 60 Hz 3450 RPM Oil filled, thermally protected (PSC) Permanent Split Capacitor 8.0 amps (115V) 4.0 amps (208/230V)







Dimensional Data:

Weight: 29 lbs. Height: 13" Major Width: 10" (model 287)

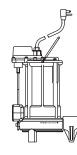
Minimum Sump Diameters:

Model 281. 283...14" Model 287 VMF...10"

Factory switch settings	Model 281, 283	Model 287 VMF
Turn on level	13"	9.5"
Turn off level	7"	4.0"

The Model 283 features a fully adjustable wide-angle float. Differential adjustments can be made easily by tethering the float to the discharge pipe or other mounting point. Vertical float model 287 is not adjustable.

Model 283 Wide angle float switch with series (piggy-back) plug



Model 287 VMF-Series Vertical magnetic float for smaller pits will operate in a 10" diameter sump

Specifications are subject to change without notice.

Liberty Pumps • 7000 Apple Tree Avenue • Bergen, New York 14416 • Phone 800-543-2550 Fax (585) 494-1839 www.libertvpumps.com Copyright © Liberty Pumps, Inc. 2017